User Manual	Factories & Boilers	
	Module	Annual Returns (Form 34) (Applicant)

User Manual For For Factories & Boilers

(Annual Returns)

User Manual	Factories & Boilers	
	Module	Annual Returns (Form 34) (Applicant)

• User needs to enter username, password & captcha code in order to login into goaonline portal as shown in Fig 1.

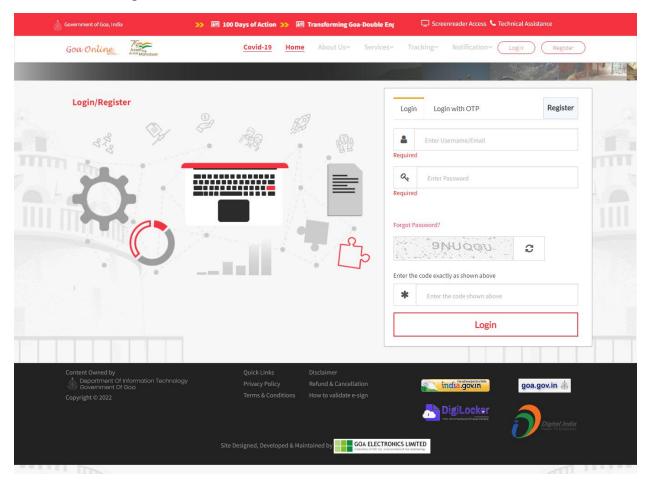


Fig 1

User Manual	Factories & Boilers	
	Module	Annual Returns (Form 34) (Applicant)

 After successful Login, the user needs to select Integrated Returns under Services tab as shown in Fig 2.

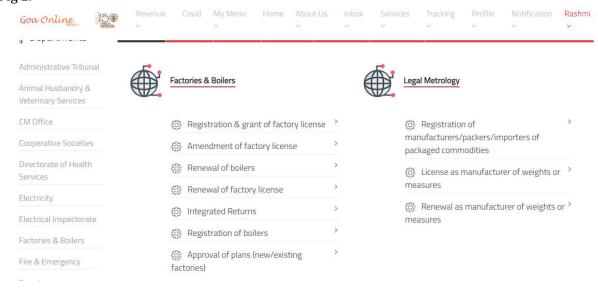


Fig 2

• The user will then click on Proceed To Apply button as shown in Fig 3.

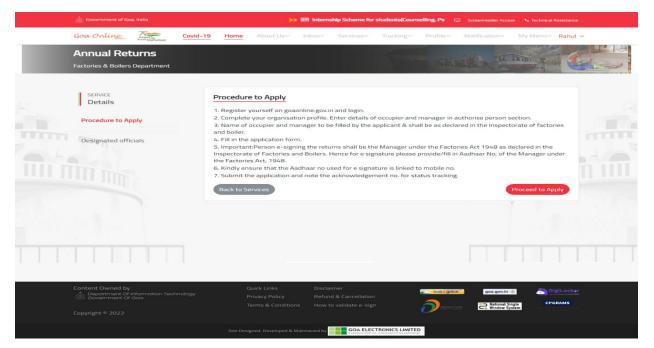


Fig 3

User Manual	Factories & Boilers	
	Module	Annual Returns (Form 34) (Applicant)

Click on File new Returns button as shown in Fig 4.

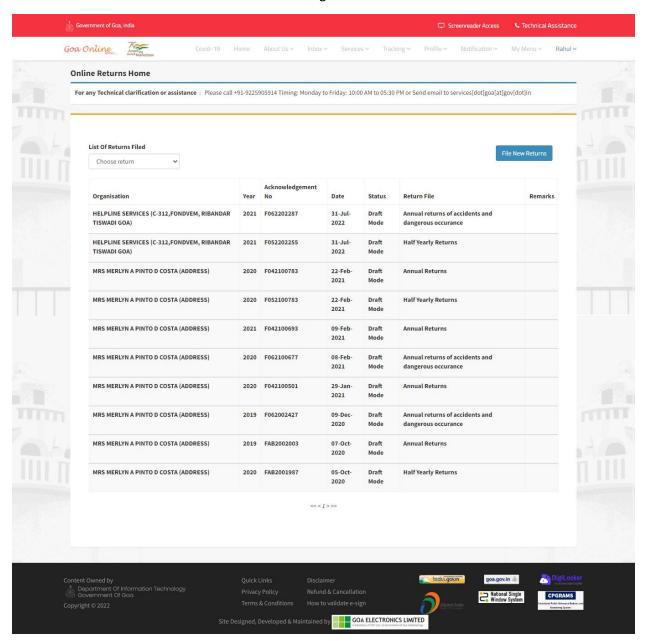


Fig 4

User Manual	Factories & Boilers	
	Module	Annual Returns (Form 34) (Applicant)

• Select Company Name, Calendar Year & Unit/Factory/Branch and then click on File New Returns.

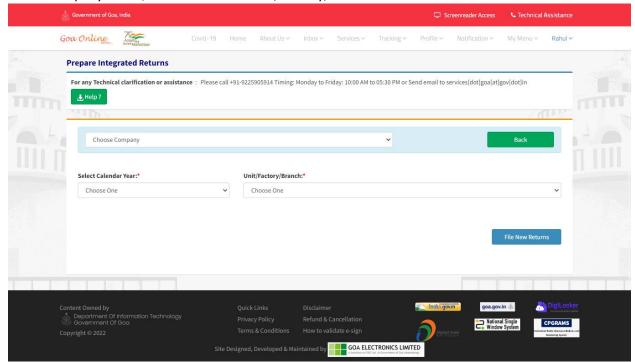


Fig 5

User Manual	Factories & Boilers	
	Module	Annual Returns (Form 34) (Applicant)

• Select name and address of occupier and manager respectively, file return against as: Factories Act and Type of Return as: Annual Returns and then click on Save & Proceed.

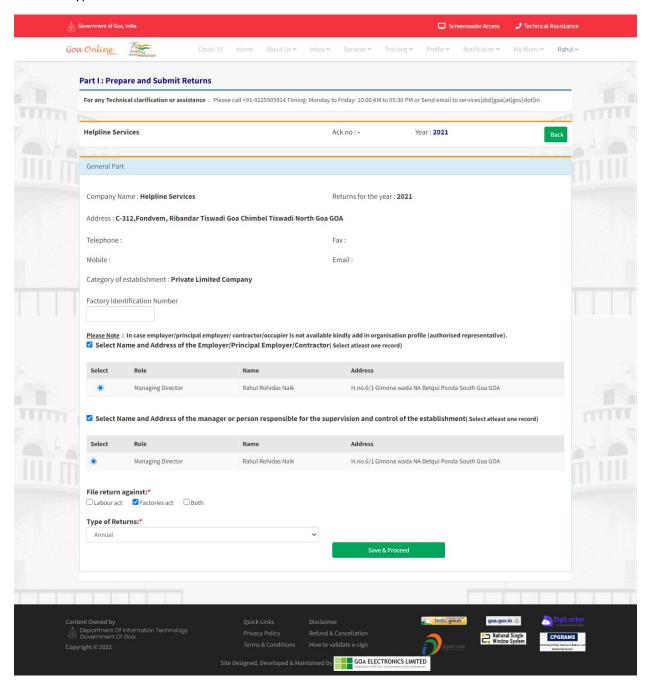


Fig 6

User Manual	Factories & Boilers	
	Module	Annual Returns (Form 34) (Applicant)

• Fill in all the required details under: Factory Details, NIC Code Details, Facilities, Dangerous Processes, Leave with Wages and Wages section and then click on Submit button as shown in Fig 7

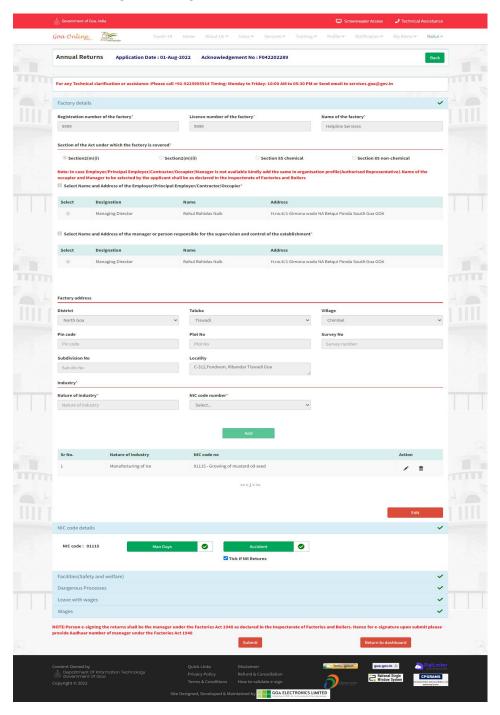


Fig 7



User Manual	Factories & Boilers	
	Module	Annual Returns (Form 34) (Applicant)

After clicking Submit, PDF will be generated of form 34 which needs to be E signed by the Manager
of the Factory by clicking on E sign button as shown in Fig 8.

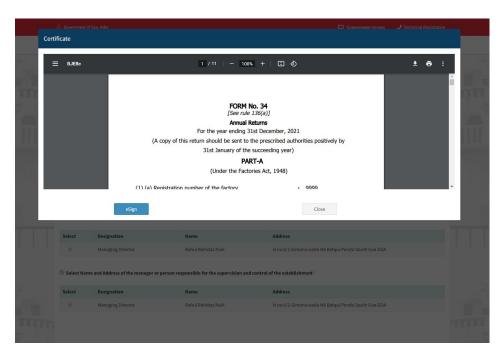


Fig 8

 On click of Esign button page will redirect to Aadhaar portal where user needs to enter Aadhar number and click on Get OPT button as shown in Fig 9.



Fig 9



User Manual Module Factories & Boilers Module Annual Returns (Form 34) (Applicant)

• Enter the received OTP, select Declaration & then click on Submit button.



© 2022 C-DAC. All rights reserved | Website owned and maintained by: Centre for Development of Advanced Computing (C-DAC)

On successful E sign application will be submitted to department and user can download soft copy
of returns(Preview Report Online Returns) from track status as shown shown in below Fig.

